laborkrone

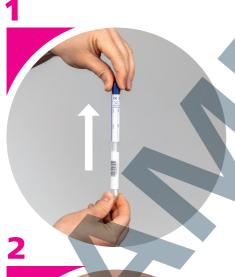
Instructions for parents

SARS-CoV-2-PCR

Sample for Single-PCR-Test



Child's name



Pull out swab

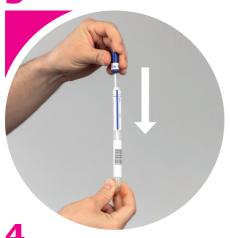
Pull the lid with the connected swab out of the tube.



Sample collection

Let your child suck on the swab for **30 seconds**.





Close sample tube

Put the swab back into the sample tube.



Copy Barcode

Find the 12-digit Barcode number on the sample tube and fill it in:



No barcode – no result!

It ist vital to keep this instruction to get your result!



Test registration

Open the webportal https://schultestung.labor-daten.de and fill in the following data:

- → name of your child
- → date of birth of your child
- \rightarrow address
- → phone number
- → e-mail address
- → barcode number

Ihr Sicherheitscode lautet:

Safety code

At last put in the safety code.

Attention:

No registration – no result!

In case of problems contact

In case of problems contact your childs school.



Return sample tube

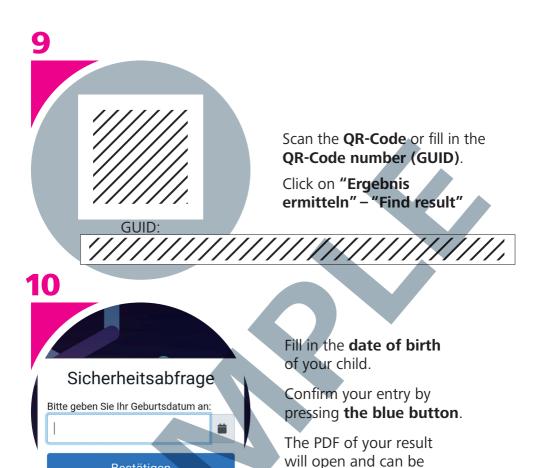
Deliver the test tube to the school immediately, but no later than 8.30 am.
You will get the test result **by mail**. In addition you can also access your result online.



Online test result

Download the "My-lab-result-app" or visit the webpage

https://mein-laborergebnis.de



If the test result is positive, your child should avoid contact with other people. Your local health authority will receive a copy of your test result and will contact you with further instructions. If you have any questions, please contact the responsible teacher or Corona School Coordinator.

downloaded.

Bestätigen